

ning Pa



COURSE MATERIALS COST STUDENTS MORE THAN MONEY

PREPARED FOR OLC

PRESENTED JANUARY 2024



WELCOME

Agenda

- 1. Project Introduction
- 2. Survey Results

Bay View Analytics®

3. Panelist Discussion

bayviewanalytics.com/CourseMaterials



Julia Seaman Director, Bay View Analytics



Elizabeth Nelson Steering Committee, ALPA & Reference & Instruction Librarian, Penn State Lehigh Valley



Molly Kennelly Student, Temple University

PROJECT INTRODUCTION

How do course material costs affect students?

Research indicates that when all students have equitable access to their course materials, it increases retention and persistence to graduation, potentially reducing overall student debt.

Additionally, prior student survey research from Florida and Virginia have shown that students report:

• A large degree of worry about meeting course material costs

Bay View Analytics®

• Their academic careers are impacted negatively by course material costs

FL: <u>https://flvc.libguides.com/c.php?g=936415&p=7395517</u> VA: https://vivalib.org/va/open/survey

3

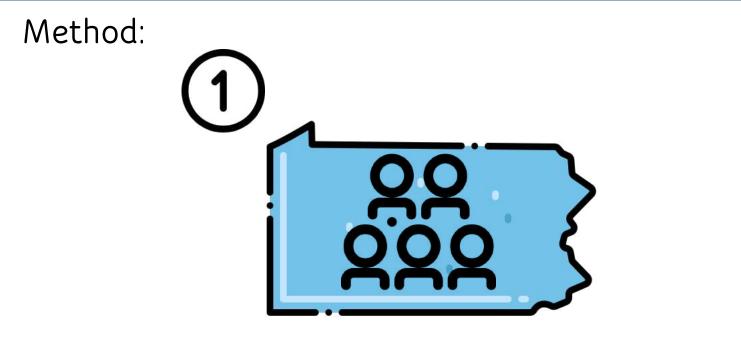
PROJECT DETAILS

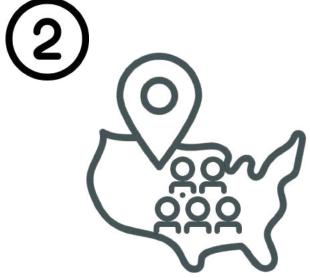
Goal:

To present a **compelling narrative and benchmark data** that resonates with decision makers, students, higher education administrators, parents, and other stakeholders.

The ultimate aspiration is that stakeholders in affordable education can use the survey results **to enhance affordability initiatives in meaningful ways**, creating a more affordable and equitable course material landscape for students

PROJECT DETAILS





Student survey across Pennsylvania institutions A smaller national sample using the same survey instrument for direct comparison

Bay View Analytics[®]

PROJECT DETAILS

Process:



Institutions voluntarily participate.



Each institution responsible for communications to their own students.



All institutions use a common questionnaire.



Bay View Analytics®

Central organization administers the surveys and processes the data.



Central organization produces reports and presentations of the findings.



Collaboration between ALPA, PALCI, and Bay View Analytics

Research Timeline


Research and report was completed in one year, including two survey time periods (Spring 2023 and Fall 2023).

Jan	Project Initiation
Feb	Research, Survey Creation, Outreach to institutions
Mar	
Apr	IRB approvals, Spring Surveys Launch
May	Data Analysis, National Survey
Jun	Initial Results shared back to institutions
Jul	Outreach to institutions, IRB approvals
Aug	
Sep	Fall Surveys Launch
Oct	Data Analysis
Nov	Public Report Release
Dec	Full data shared back to institutions

PROJECT RESULTS







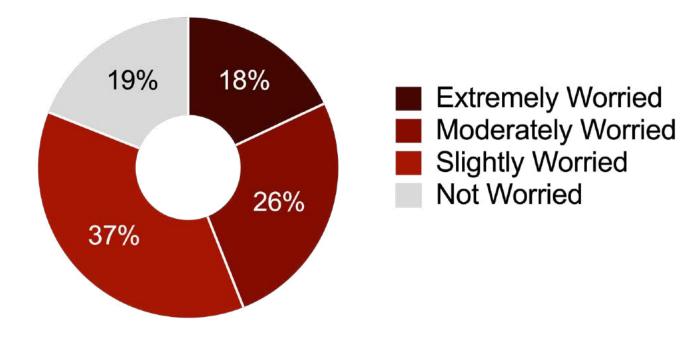
14 Institutions



Nay View Analytics®

STUDENTS WORRY ABOUT COURSE MATERIAL COSTS

How worried were you about meeting your course material costs this term?



Not all students have the same level of worry. Students that reported higher levels of worry were:

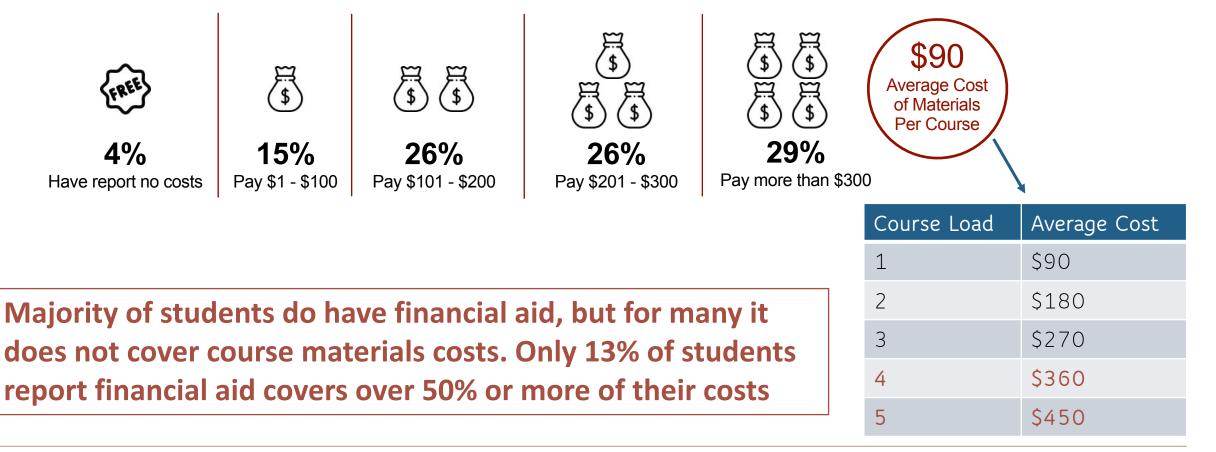
- Black
- Hispanic
- Women
- Had a full-time job off campus
- Were a Pell Grant recipient.

81% of students are worried at some level

Bay View Analytics[®]

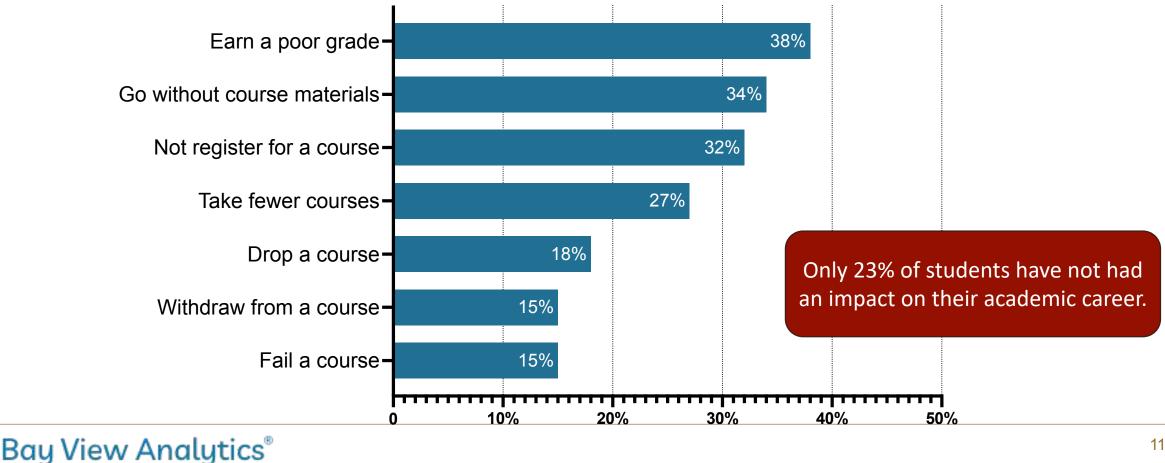
MAJORITY SPEND HUNDREDS PER TERM

How much did you spend on course materials during this term?



COURSE MATERIAL COSTS DIRECTLY AND NEGATIVELY **IMPACT STUDENT ACADEMICS**

In your academic career, has the cost of required course materials caused you to:

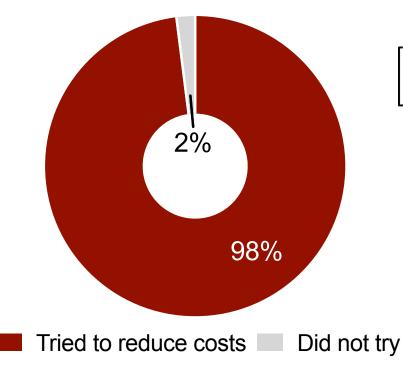


¹¹

MATERIAL COSTS IMPACT ACADEMIC DECISIONS, TOO

In your academic career, has the cost of required course materials affected: **Selecting your Insitution** Selecting your Major **Selecting your Minor** 16% 31% 39% 61% 69% 84% Yes, affected No, not affected

STUDENTS ACTIVELY WORK TO REDUCE COSTS





Buy used copies Share with classmates Use earlier editions

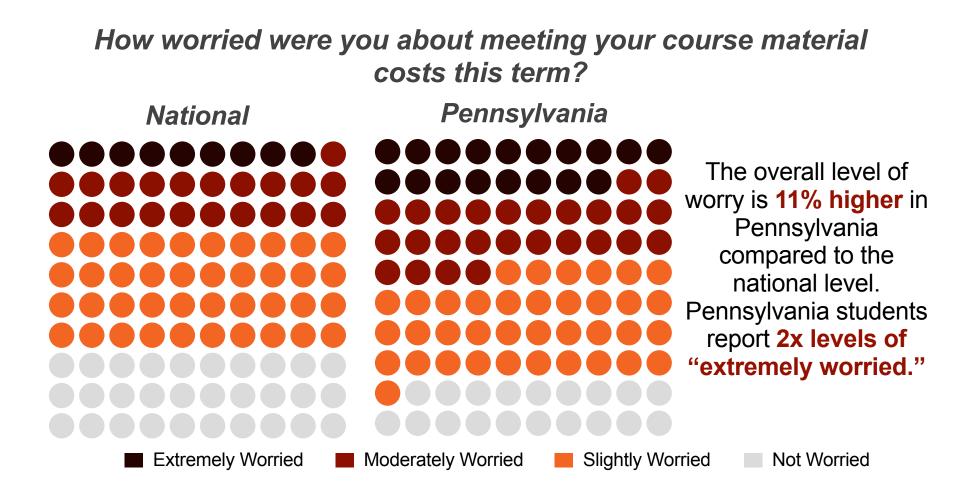
Find free versions online Buy a digital version





Buy only chapters needed Rent a print or digital version Find a library copy

PA STUDENTS FACE UNIQUE CHALLENGES

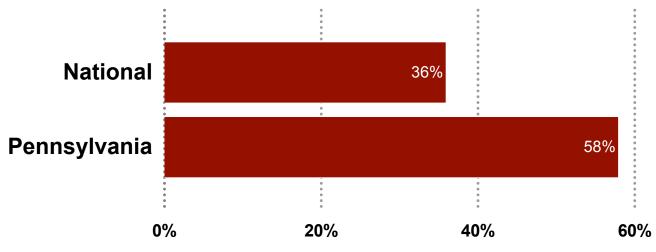


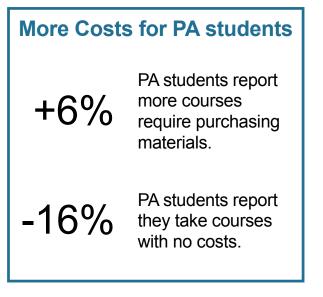
Bay View Analytics®

PA STUDENTS PAY MORE THEMSELVES

More students in PA have no help from financial aid for course material costs.

Proportion of student with no help from financial aid or no financial aid







Course materials costs are a **significant issue** for students. The high cost of materials causes high levels of worry and impacts their academic success negatively and directly.

bayviewanalytics.com/CourseMaterials



Bay View Analytics[®]

DISCUSSION







Julia Seaman Director, Bay View Analytics

Elizabeth Nelson Steering Committee, ALPA & Reference & Instruction Librarian, Penn State Lehigh Valley Molly Kennelly Student, Temple University

DISCUSSION QUESTIONS

- How do you see the cost of course materials affecting students?
 How worried are you about these costs for students?
- How are you currently working to address the burden of high course materials costs, and how can these results help with your efforts?
- What is one action that webinar attendees can take right now to address this issue at their institutions?

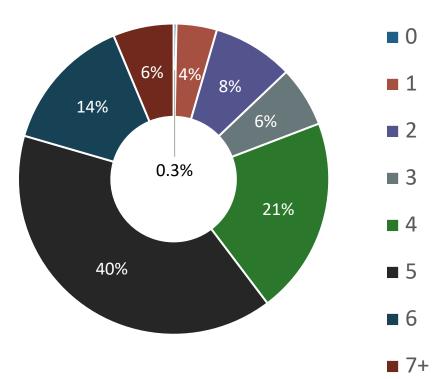
APPENDIX



FULL-TIME UNDERGRADUATE STUDENTS MAKE UP THE MAJORITY OF STUDENT RESPONSES

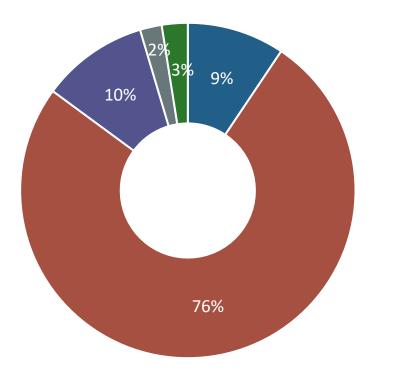
- Majority are undergraduate students, evenly split across year (freshman to senior)
- Over 80% of students are full time and report taking at least 4 courses
- There are a wide variety of majors, though Health, Business, Education, and Psychology make up almost half, and 44% of students report STEM majors

Number of Courses



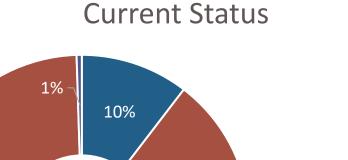
MAJORITY OF PA STUDENTS ARE FULL TIME BACHELORS

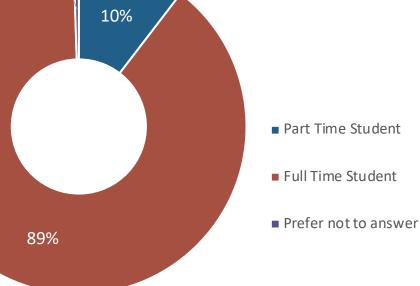
Degree Pursuing





Other

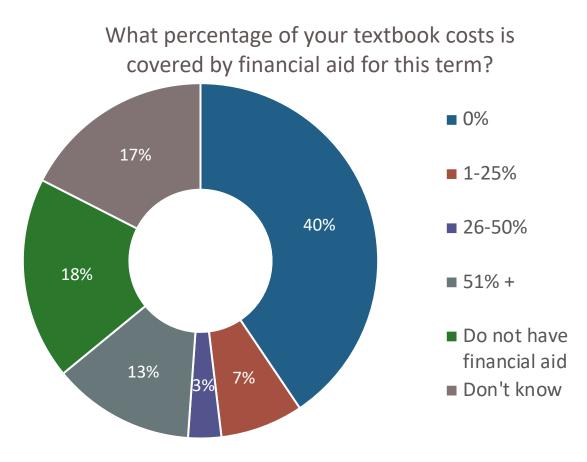




Bay View Analytics®

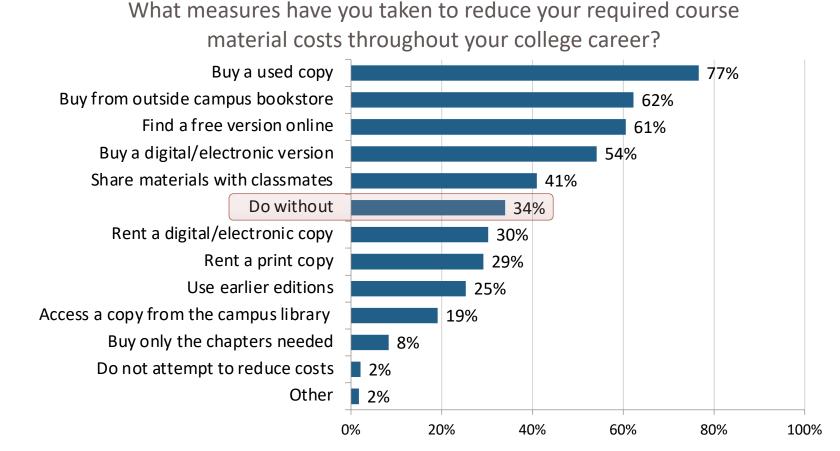
JUST UNDER HALF OF ALL STUDENTS PAY FOR ALL MATERIAL COSTS

- While many students report having financial aid, only a small portion say it covers some or all of material costs
- 68% of students (18% "Do not have" + 40% "0% covered") are solely responsible for the whole cost of their materials



STUDENTS ACTIVELY TRY TO REDUCE COST THROUGH VARIOUS METHODS

- 98% of students report trying at least one method
- A third of students have gone without materials because of cost
- Methods include legal and non-legal solutions




BACKGROUND: STUDIES IN FLORIDA AND VIRGINIA

- Florida Distance Learning Consortium Florida Virtual Campus
 - https://dlss.flvc.org/colleges-and-universities/research/textbooks
 - Surveys in 2010, 2012, 2016, 2018, and 2022
 - The 2022 report surveyed 13,800 students
 - Most questions remained the same to explore changes over time
 - Some questions dropped, added, or revised
- Virginia (VIVA)
 - https://vivalib.org/va/open/survey
 - Survey conducted in Fall 2021 with over **5,600 respondents**
 - Questionnaire based on recent Florida version with some small modifications



```
Office of Distance Learning
& Student Services
```



Nay View Analytics®

PENNSYLVANIA PROCESS FOR INSTITUTIONS

- Each institution is responsible for deciding how best to reach their students
 - Full control of the messaging (ALPA provides sample you can use or modify)
 - Control of sample (all students or a sample)
- Each institution will have its own unique survey link
 - Full control of wording on the survey landing page (ALPA provides sample to use or modify)
 - Regular reports of response status
 - All personal information removed before combining with state-wide data
 - Control of data collection period start and stop (within overall project timeline)
- All institutions will have access to weekly updates on survey completions and top-level data summaries during the data collection process
- All institutions with 50 or more completed student surveys will receive an Excel workbook of charts and tables comparing their results to the state-wide data